





DESCRIPTIONS

This commercial LED downlight features a deep reflector design, which helps to distribute light more evenly and efficiently. The high-lumen SMD light source, adjustable CCT, and power make this commercial LED downlight a versatile and efficient lighting solution for a variety of applications. Magnesium Alloy is a high-performance material that is well-suited for use in LED Down lights. Its lightweight, durable, and corrosion-resistant properties and its machinability make it a popular choice for manufacturers looking to create efficient and long-lasting lighting solutions.

APPLICATION(S)

General Ambient Lighting Commercial Facilities

Specifications - CXO II 10" - LED DOWNLIGHT

```
Catalog Number
Notes
```


Туре

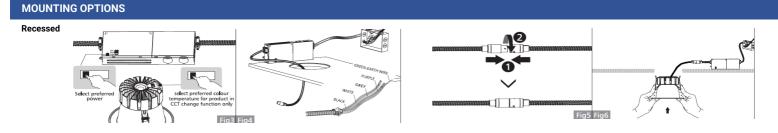
TECHNICAL SPECIFICATIONS						
Model No.	CXII-40	CXII-50	CXII-60			
Power Consumption(±10%)	40W	50W	60W			
Power Supply	LED Driver	LED Driver				
Input Voltage	120-277V, 5	120-277V, 50 / 60Hz				
Power Factor	0.9	0.9				
Surge Protection	N/A	N/A				
Control	1-10 Dimma	1-10 Dimmable				
OPTIC SPECIFICATIONS						
LED Type	SMD					
Luminous Flux (±10%)	5800lm	5800lm				
Efficacy(4000K Ra80)	96.7 lm/w	96.7 lm/w				
Correlated Color Temperature	3000K, 400	3000K, 4000K, 5000K (Adjustable)				
Color Rendering Index	Ra80	Ra80				
Beam Angle	40°, 60°	40°, 60°				
UGR level	N/A	N/A				

MOUNTING AND PRODUCT DIMENSIONS					
Product Dimension	А	В	С		
	11-1/2"	7-3/4"	8-5/8"		
Luminaire Net Weight	4.3 lbs				
Export Carton Size	26" x 24-13/16" x 19-11/16"				
Gross Weight	46.7 lbs				
Mounting Option	Recessed Mounting				
Material	Polycarbonate PC + Aluminum				
	Magnesium Alloy				
Finish	Powder Coating				
Fixture Color	White Trim and Silver Housing				
IK Rating	N/A				
IP Rating	N/A				

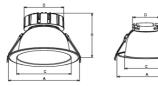
LIFESPAN AND WARRANTY	
Operating Temperature	-4°F to 104°F
Warranty	5 Years
SAFETY CERTIFICATIONS	
Luminaires (UL 1598:2021 Ed.5)	

Luminaires (CE 1398.2021 Ed.3) Luminaires (CSA C22.2#250.0:2021 Ed.5)





40W-60W



ORDERING INFORMATION

CXII 10"					
Series	Wattage & Lumen Output	Voltage	Correlated Color Temperature (CCT)	Beam Angle	Mounting Option
CXII 10" (CXO II 10" LED Downlight)	40W (3868lm) 50W (4835lm) 60W (5802lm)	MV (120-277V)	30K (3000K) 40K (4000K) 50K (5000K)	40D (40°) 60D (60°)	RM (Recessed Mounting)
Finish Color	Control Options	Accessories			
WT (White Trim & Silver Housing)	1-10V (1-10V Dimmable)	EMB (Batttery Back-u	p)		