

Specifications Alma II 4ft LED Stairwell Lighting







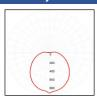
Description

Introducing our cutting-edge LED stainwell light that boasts a range of advanced features to transform your stainwell lighting experience. This premium lighting solution has been designed with superior quality to provide optimal illumination for your stainwell, while also being energy-efficient. The LED stainwell light is built with power adjustable and bi-level dimming, giving you full control over the lighting output. With the power adjustable feature, you can adjust the brightness of the light according to your requirements. The bi-level dimming feature provides you with the option to switch between brightness settings, which can help save on energy costs while providing the perfect amount of light. This is especially beneficial for areas that require different light levels at different times, such as during the day versus at night. The fixture is also CCT tunable which allows for complete flexibility.

Applications

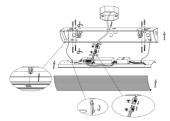
Stairwells General Areas Commercial Facilities

Photometry

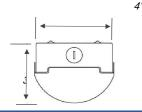


120

Mounting Options



Dimensions





Accessories

- Occupancy Sensor: Can identify daylight and artificial light, real Lux-off
- and daylight monitoring function.
- IR Remote Control

Default Setting: Sensitivity:100% / Daylight Sensor: 300lux / Hold Time: 5mins. / Twilight Time: + / Twilight Level: 30%

Big Shine LED Add: 300 Coporate Blvd, Newburgh, NY 12550 Phone: 845-444-5255

Dimensions and Mounts	
Product Dimension	3" x 4" x 48"
Luminaire Net Weight	3.48 Lbs
Mounting Option	Surface Mount / Suspension Mount
Material	Steel frame / Acrylic diffuser
Finish	Powder Coated
Fixture Color	White
IK Rating	IK08
IP Rating	IP40

Lifespan and Warranty	
Operating Temperature	-4° to 113°F
Warranty	5 Years

Safety Certifications

Luminaires (UL 1598:2021 Ed.5) Luminaires (CSA C22.2#250.0:2021 Ed.5)